# Georgia Institute of Technology – Transfer Application Process

Transfer Admission Website - http://admission.gatech.edu/transfer

Regent's Engineering Pathway Program – http://admission.gatech.edu/transfer/repp

Georgia Tech Admission Office - http://admission.gatech.edu/contact-us

# Transfer Information Sessions - http://admission.gatech.edu/visit/transfer

- Georgia Tech offers weekly transfer information sessions on Fridays at 12 Noon. An optional campus tour is available before the information session. Georgia Tech also offers transfer information webinars.
- Each academic college (ex. College of Engineering) at Georgia Tech offers their own information sessions where students can learn major-specific and co-curricular information from faculty, staff, and students.
- Go to our visit page to view all information sessions options and register.

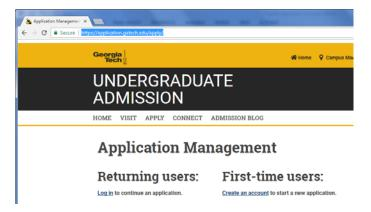
## Holistic Review Process - http://admission.gatech.edu/transfer/holistic-review-process

- To ensure that all students are given the best opportunity to present a complete picture of their qualifications, we use a holistic review process. Please visit the link above for more information.
- Our holistic review includes these factors: Academic Preparation, Course Requirements by Major, Grade Point Average, Personal Essays, Transfer Credit, Contribution to Community, Recommendations, Major Selection, and Institutional Fit.
- Students participating in a RETP program at a partner institution during or before the fall 2015 term will be reviewed in accordance with the old RETP requirements. These students should be on the institution's FINAL RETP list.

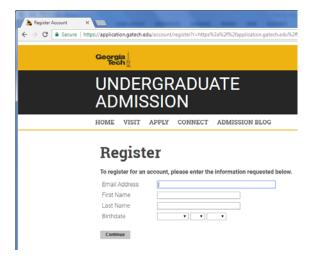
#### **Transfer Resources:**

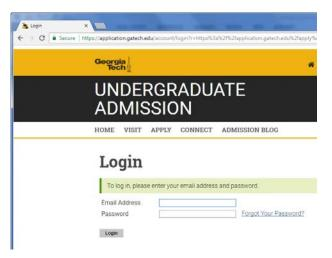
- Minimum Application Requirements http://admission.gatech.edu/transfer/application-requirements
- Application Deadlines, Fees, and Document Submission http://admission.gatech.edu/transfer/transfer-deadlines-and-fees
- Course Requirement by Major Charts <a href="http://admission.gatech.edu/transfer/course-requirements-major">http://admission.gatech.edu/transfer/course-requirements-major</a>
- Transfer Equivalency Table <a href="https://oscar.gatech.edu/pls/bprod/wwsktrna.P">https://oscar.gatech.edu/pls/bprod/wwsktrna.P</a> find location
- Transfer Credit Website https://transfercredit.gatech.edu/

# GT Transfer Application URL - <a href="https://application.gatech.edu/apply/">https://application.gatech.edu/apply/</a>



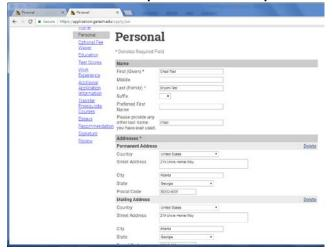
First-time users must register an account. Returning users can login to their existing account.

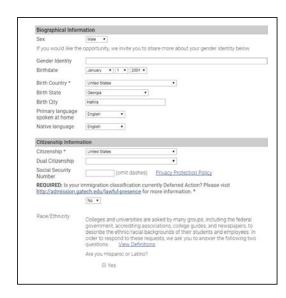




## **SECTION 1** is the Personal Section.

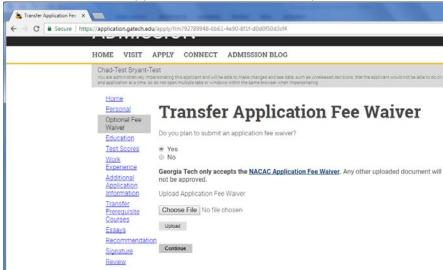
Please review and complete the Citizenship section correctly, especially the required DACA question.





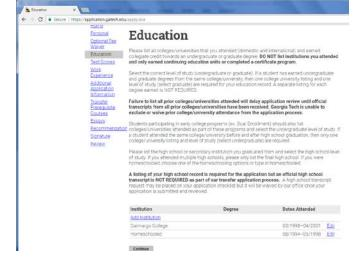
# **SECTION 2** is the Optional Fee Waiver Section.

Students may request an application fee waiver and upload the required forms for approval review by the Undergraduate Admission office. A copy of a student's FAFSA aid report or financial aid certification is required.



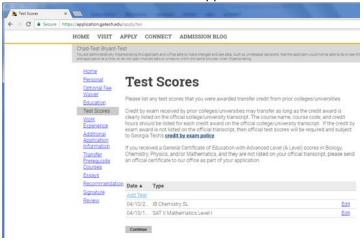
# **SECTION 3** is the Education Section.

Students are required to list all prior secondary and postsecondary education enrollment. Students with postsecondary enrollment outside the U.S. should also list these institutions. Failure to list all institutions will delay application review.



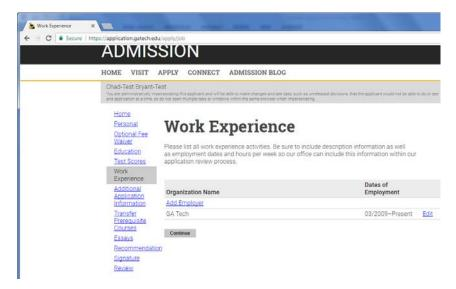
### **SECTION 4** is the Test Score Section

Test score listings are optional and not required. Students who have earned collegiate credit from AP or IB grades may want to include this information on their application.



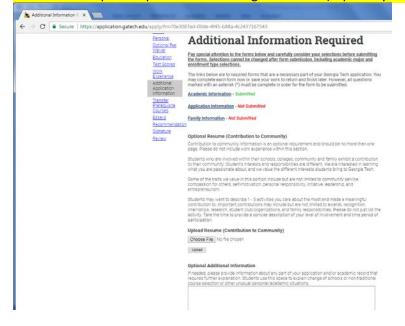
### **SECTION 5** is the Work Experience Section.

Students are strongly encouraged to complete the work experience section and include any pertinent details or descriptions.



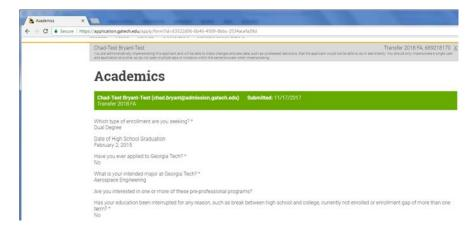
### SECTION 6 is the Additional Application Information Section (3 custom forms each student must complete)

PLEASE NOTE: Students are unable to change information on any of these forms once it has been submitted. Please take your time and review responses prior to submitting each form (especially enrollment type and intended major questions).



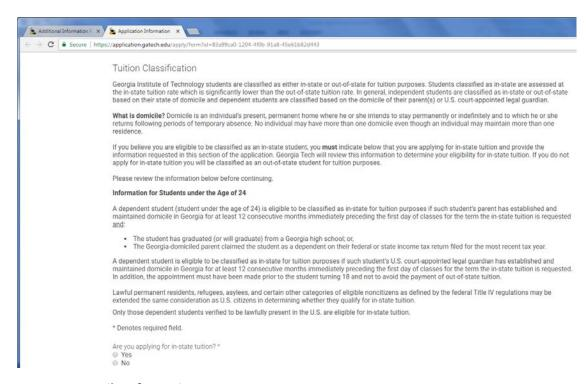
## Form #1 - Academic Information (Enrollment Type, HS Graduation Date, Major, Enrollment Gap information)

There are several enrollment type options including Regular Transfer, International Transfer, Dual Degree, and Regent's Engineering Pathway Program (REPP).



## Form #2 – Application Information (Tuition Classification, Military, and Disciplinary Information)

It is recommended students take their time and carefully review and respond to each question. Answering questions incorrectly or omitting questions can cause student's residency status to be classified incorrectly.

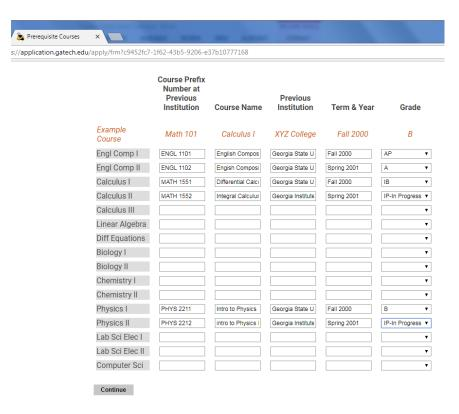


# Form #3 - Family Information



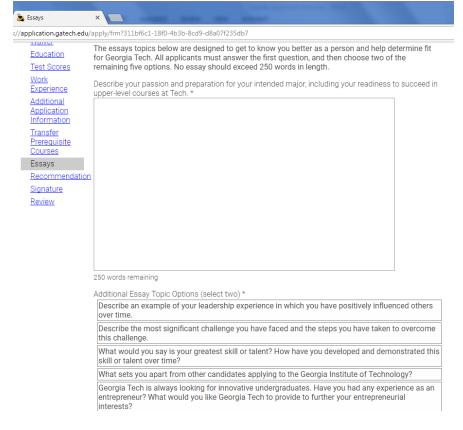
## SECTION 7 is the prerequisite (and in progress) coursework section.

Each major at Georgia Tech has minimum course requirements. It is strongly recommended that students use this section to perform a self-check to ensure they have completed the minimum course requirements by major. Students can use GT's transfer equivalency table to confirm transferability then list minimum course requirements and grades earned. Below the grid is another section where students can add additional coursework that is not a course requirement by major.



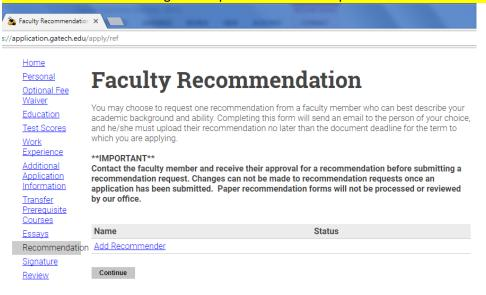
# **SECTION 8** is the Essay Section.

Each student provides three short-answer essay responses. The first question is the same for everyone. Students may choose the other two from five different prompts.



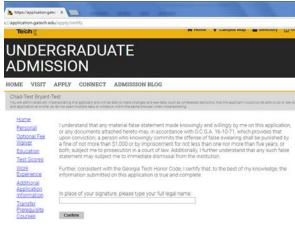
#### SECTION 9 is the Recommendation Section.

Students have the option of requesting ONE faculty recommendation as part of their application. The faculty recommendation is not required. It does not have to come from the institution's REPP coordinator. Students should contact the faculty member beforehand to receive approval. Students will send an electronic request through the transfer application. The Recommender will receive an e-mail notification and upload link to submit the recommendation. GT will not accept hard copy recommendations. GT will send REPP and Dual Degree campus coordinators a spreadsheet to indicate their recommendation of their students.



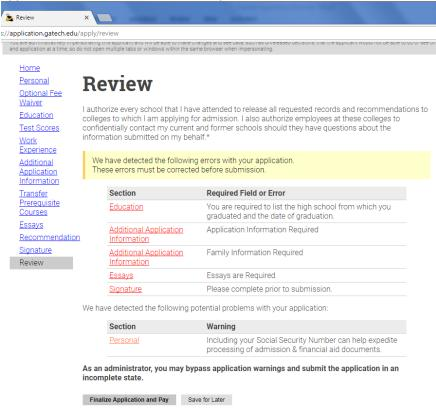


## **SECTION 10** is the Signature Section.



#### **SECTION 11** is the Review Section

If there are any required fields or missing information, it will be listed on this page. If it is a warning message, then the student can still submit their application. If it is a required field, then the student must update their application before it can be submitted. Students can finalize and submit their application fee payment once all error fields have been satisfied. Students receiving an application fee waiver will not be required to submit a fee.



#### **NEXT STEPS after APPLICATION SUBMISSION**

Students will receive an e-mail confirmation of their application submission. GT recommends students check their admission portal regularly for updates, requests, and other important messages. Georgia Tech uses email and the Admission Portal as the ONLY communications tools for admission updates.

### ADMISSION PORTAL – view checklist, upload documents, view transfer credit evaluation requests.

Our office will send students an incomplete application e-mail until their application is complete and ready for review. Checklist items may include but are not limited to: official transcripts, test score requests, transfer credit evaluation requests, and/or foreign credit evaluation requests.

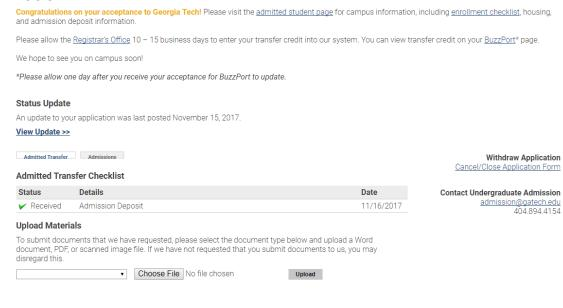
	This is your <b>Admission Portal</b> . Through this portal we will provide updates to your application state eation, your admission decision and other pertinent information.	tas, moraling terms required (units of missing)
Additional Ac	count Information	
In addition to th applying for Fin	is <mark>Admission Portal,</mark> access to your Georgia Tech account will be required for additional actions t ancial Aid.	hroughout the application process, including
It may take a fe Georgia Tech ad	w days for your Georgia Tech account to be ready for activation. Please check back here for notificount.	cation that you are ready to activate your
Application Checklist		Withdraw Application
Status	Details Date	Cancel/Close Application Form
× Awaiting	College Transcript for Carmargo College	
Awaiting Upload Mater		Contact Undergraduate Admission admission@gatech.edu
•••		admission@gatech.edu
Upload Materi Instructions Non-Deg		<u>admission@gatech.edu</u> 404.894.4154

Thank you for your application to Georgia Tech, Chad-Test! Your application has been loaded into our review system, and we look forward to reviewing it in the

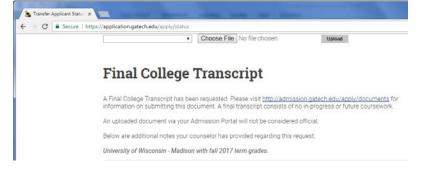
## **ADMISSION PORTAL – Decision Release & Final College Transcript Requests**

Students will view their application decision within their admission portal. Any offer of admission is contingent upon a final review of any in progress coursework. If necessary, our office will request a final college transcript after an offer of admission. Students can see this final college transcript request on their admission portal page after viewing their admission decision. A final college transcript must not have any in progress or pre-registration coursework on it.

### **DECISION EXAMPLE:**



### FINAL COLLEGE TRANSCRIPT EXAMPLE:



## **NEXT STEPS after ADMISSION**

Admitted students receive an admitted newsletter with next steps information including but not limited to: enrollment deposit (\$250), housing deposit, financial aid process, FASET orientation, immunization requirements, and more.